SPECIFICATION FOR APPROVAL

Product Name: **Dimming Photocontrol Receptacle**

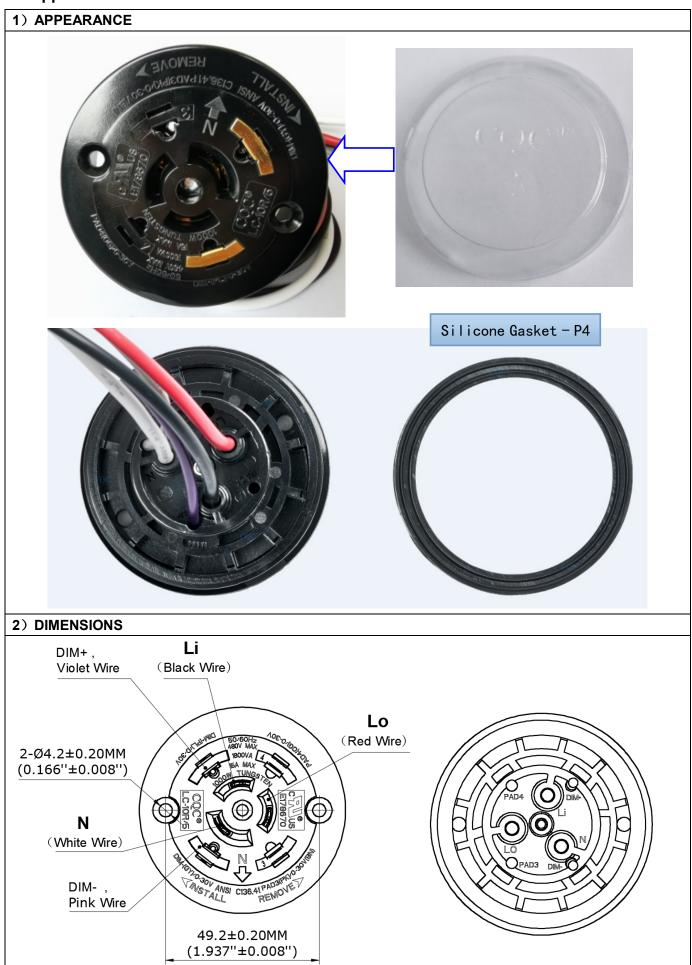
Model: 601.0246

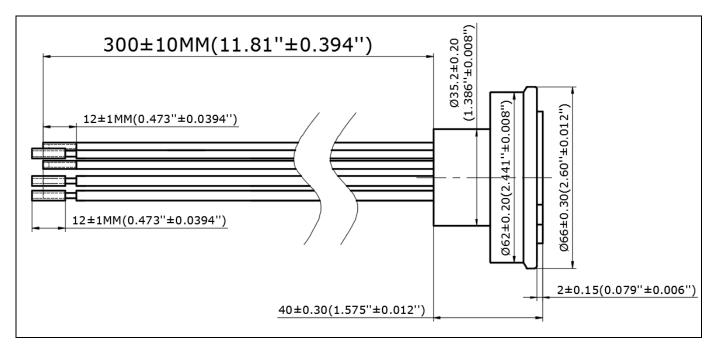
CONTENT

- 1. Appearance and Dimensions
- 2. Technical parameters
- 3. Packaging requirements
- 4. Wiring Diagram
- 5. Quality Disclaimer

| Compile | Authorize | Version | Attachment No. |
|---------|-----------|---------|----------------|
| | | A1 | 1 |

1. Appearance and Dimensions

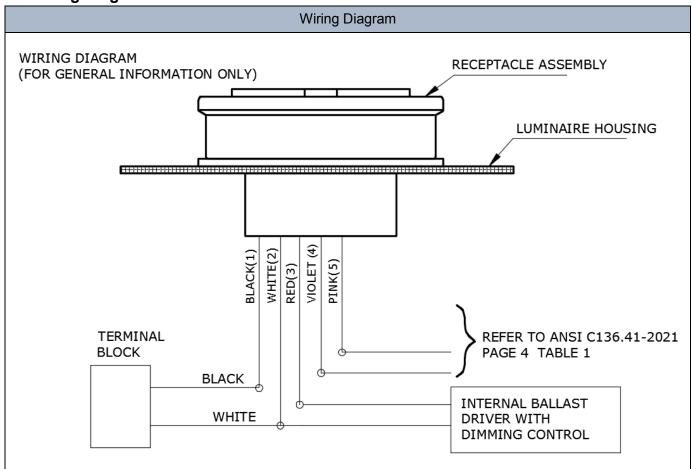




2. Technical Parameters

| TECHNICAL DATA | OFFERED | | |
|--------------------------------------|--|--|--|
| Reference/ Applicable Standards | UL773 and ANSI C136.41 | | |
| Technical Parameters | | | |
| Voltage Rating | 480VAC (Max) | | |
| Rated Frequency | 50/60 Hz | | |
| Load Rated | Max current 15A | | |
| Operating Temperature | -40°C to +70°C | | |
| Dielectric Resistance | 2000V/1 Minute | | |
| Moisture Level | 95% Relative Humidity @ 40 °C | | |
| Material | Main body: Bakelite (PF) Plugs for main wires: phosphor copper. Contact pads: phosphor copper with nickel plating, and gold plating on the contacting parts. | | |
| Specification of wires | AC Main Contacts wire: 14 AWG, UL1015. Signal wire: 18 AWG, UL1015. | | |
| Packaging | | | |
| Packaging and transportation details | 20pcs per Molded pulp tray; 2) 100pcs per carton(5 Molded pulp tray per carton). | | |

3. Wiring Diagram



5. Quality Disclaimer

The quality control objective of defective rate for this product is \le 0.2% (two in a thousand). CQC should be exempt from responsibility for defects within this quality objective range.